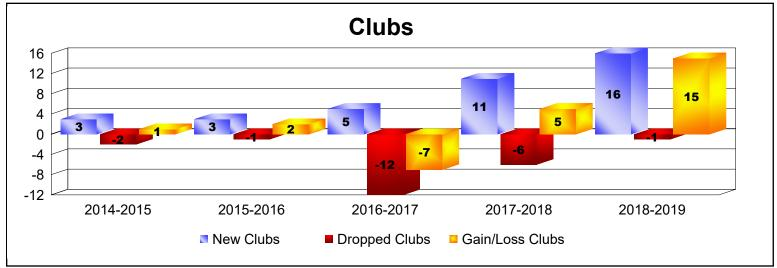
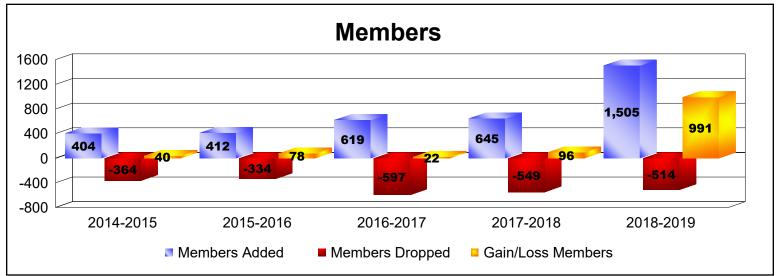
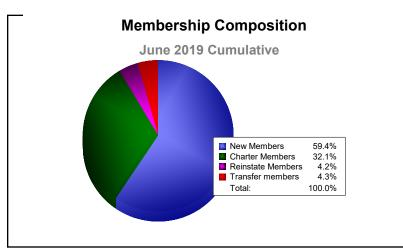
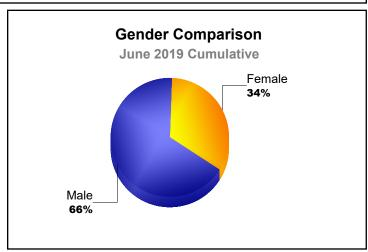
District 322 B1 As of June 2019 Cumulative

Year	New Clubs	Dropped Clubs	Gain/ Loss Clubs	New Members	Charter Members	Reinstate Members	Transfer Members	Total Member Added	Total Members Dropped	Gain/ Loss Members
2014-2015	3	-2	1	268	118	13	5	404	-364	40
2015-2016	3	-1	2	316	67	28	1	412	-334	78
2016-2017	5	-12	-7	448	142	29	0	619	-597	22
2017-2018	11	-6	5	391	236	18	0	645	-549	96
2018-2019	16	-1	15	894	483	63	65	1505	-514	991
Average	8	-4	3	463	209	30	14	717	-472	245









MBR0065 Page 1 of 1 10/23/2019 1:29:18PM